EST. 1947



FEATURES

AN UP-AND-OVER ARM CONFIGURATION SUSPENDS THE SHADE AT THE TOP AND RUNS DOWN ONTO BACKPLATE. TUBE ENDS HAVE A ROUNDED DETAIL AND FITTING IS COMPLETE WITH INTEGRAL OPAL ACRYLIC TOP DIFFUSER. SHADE IS BESPOKE WITH OTHER FABRIC OPTIONS AVAILABLE.

MATERIAL

STEEL AND ACRYLIC DIFFUSER

FINISH

SATIN BLACK (BL) WITH OPAL ACRYLIC

RECOMMENDED LAMP

1 X E27 7W LED 2700K

CERTIFICATIONS

C € 器 以 🛓 IP20



DIMENSIONS



FULL TECHNICAL SPECIFICATION

MATERIAL	STEEL AND ACRYLIC	DIMMING TYPE	PHASE
	DIFFUSER	INSULATION RATING	CLASS I
FINISH	SATIN BLACK (BL) WITH OPAL ACRYLIC	IP RATING	IP20
LAMPHOLDER TYPE	E27	PROJECTION	250MM
RECOMMENDED LAMP	1 X E27 7W LED 2700K	BACKPLATE DIMENSIONS	100MM DIAMETER
MAX WATTAGE (RETROFIT)	30W	NET PRODUCT WEIGHT	0.55KG
CE	YES	OVERALL HEIGHT AS SHOWN	190MM
UKCA	YES	OVERALL WIDTH AS SHOWN	200MM
UL	YES		
DIMMABLE AS STANDARD?	YES		

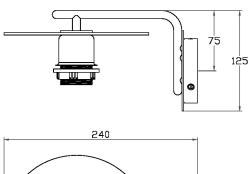
FOR MORE INFORMATION ABOUT THIS PRODUCT:

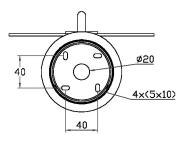
Email: sales@chelsom.co.uk | Call: +44 (0)1253 831400

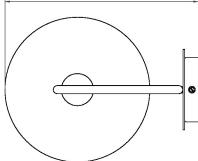
-CHELSOM-

EST. 1947







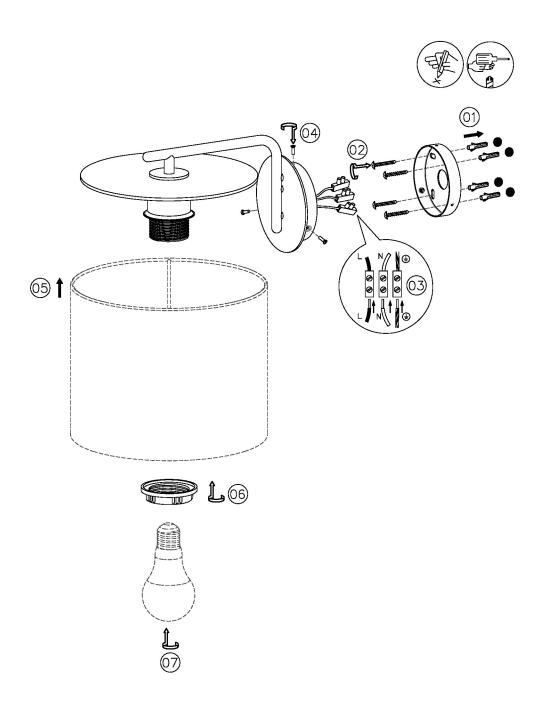


CX/14/W1 Revision A

- CHELSOM -

EST. 1947

FOLLOW THE NUMBERED ASSEMBLY SEQUENCE



www.chelsom.co.uk